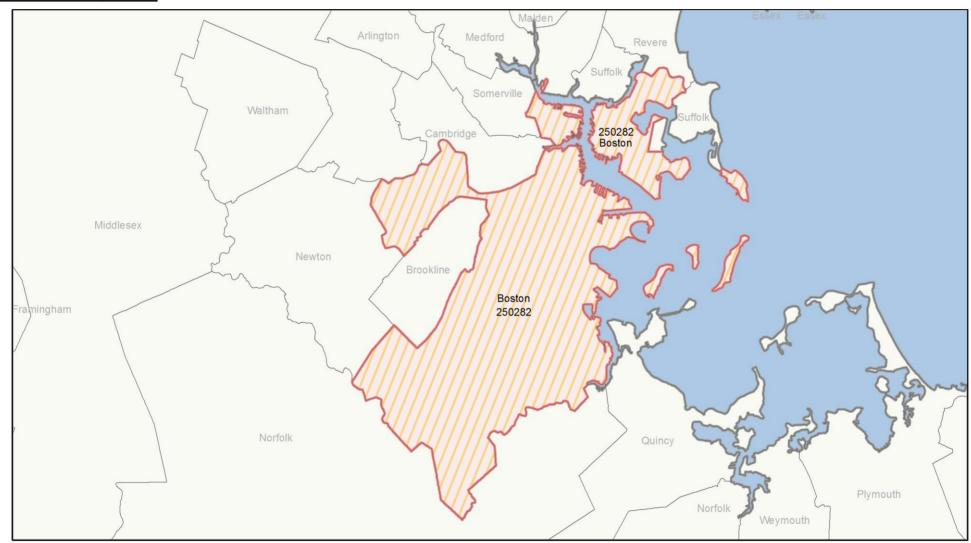


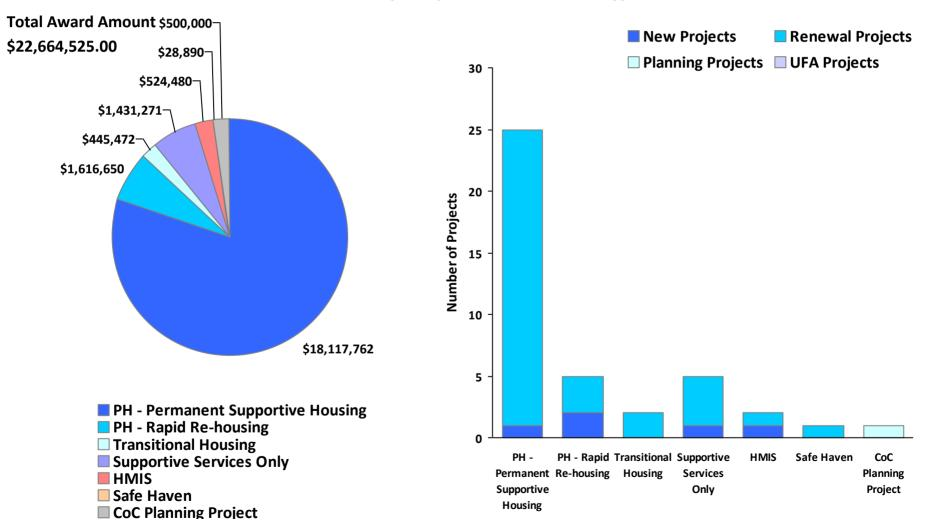
CoC Name: Boston CoC CoC Number: MA-500





CoC Number: MA-500

2015 Awards by Component and Renewal Type





CoC Number: MA-500

2015 Housing Inventory Summarized by Target Population and Bed Type

Beds by Designated Target Population Beds by Intended Household Type Served 7000 7000 6000 6000 **Total Number of Beds** 5000 **Total Number of Beds** 5000 4000 4000 3000 3000 2000 1000 2000 1000 **Emergency** Transitional Permanent Safe Haven Shelter Housing Housing Child-Only Beds 0 0 0 0 0 **Emergency** Permanent **Transitional** Adult-Only Beds 1433 4506 27 822 Safe Haven Shelter Housing Housing 3748 Adult & Child Beds** 2102 0 334 124 1999 96 ■ Mixed* 1622 3605 27 803 Individual 257 3643 1004 Adult & Child**

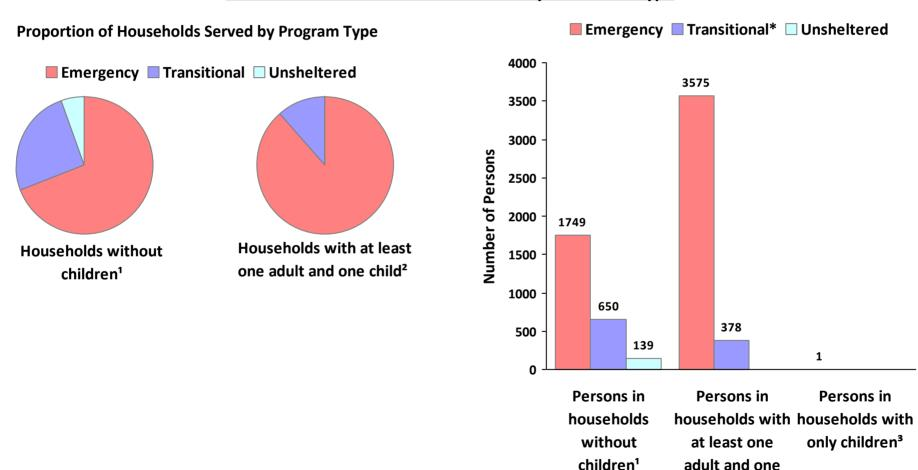
^{*} Mixed beds may serve any target population

^{**}Adult & Child and Adult & Child Beds refer to beds for households with one adult and at least one child under age 18



CoC Number: MA-500

2015 Point in Time Count Summarized by Household Type



^{*} Safe Haven programs are included in the Transitional Housing category.

child²

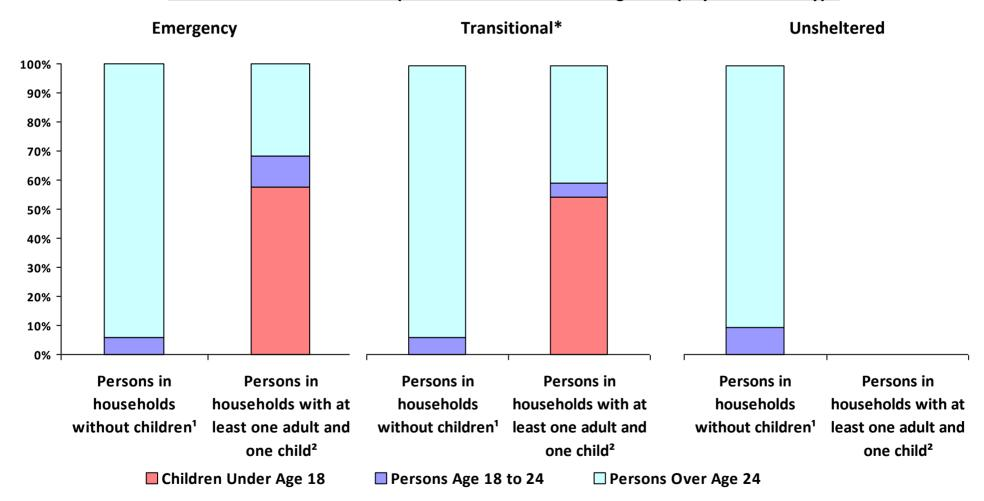
¹This category includes single adults, adult couples with no children, and groups of adults. ²This category includes households with one adult and at least one child under age 18.

³This category includes persons under age 18, including children in one-child households, adolescent parents and their children, adolescent siblings, or other household configurations composed only of children.



CoC Number: MA-500

2015 Point-In-Time Count Proportion of Persons in each Age Group by Household Type



^{*} Safe Haven programs are included in the Transitional Housing category.

¹This category includes single adults, adult couples with no children, and groups of adults. ²This category includes households with one adult and at least one child under age 18.



CoC Number: MA-500

2015 Point in Time Count Summarized by Sub-Population

